

Toyo Seiki Seisaku-sho, Ltd. 5-15-4, Takinogawa, Kita-ku, Tokyo 114-8557, Japan

# No.292 Rotorless Rheometer

# **Model RLR-4**

Moving Die Rheometer







With optional data processing unit and table

#### **■**APPLICATION

The **Rotorless Rheometer model RLR-4** measures vulcanizing characteristics of rubber with ease and simplicity at high accuracy.

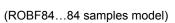
It allows labor saving in conducting test by installing the pin type automatic sample loading/unloading device of high reliability and high reputation and data processing unit as option.

Moreover, it allows you to determine more physical characteristics of rubber by installing the optional foaming pressure measuring function and  $\tan \delta$  measuring function.



(ROB-R4) With optional automatic sample feeder (Pin type)







(ROBF06...6 samples model)

With optional automatic sample feeder (Film type)

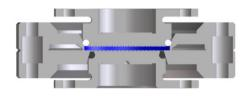
#### **■**FEATURES


#### LCD touch screen control panel

LCD touch screen is used to assure easy operation. Curing curve etc. can be monitored on the screen in real time and up to 5 curves can be displayed overlapped on the screen. (Stand-alone operation without personal computer is possible)

#### Flat-plate-die & Biconical-die is selectable

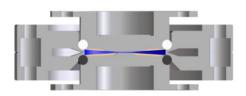
#### Flat-plate-die (ISO 6502 / JIS K 6300-2)...Standard









#### Biconical-die (ISO 6502 / ASTM D 5289, ISO 13145)...Option







#### Automatic Torque Calibration

Calibration can be automatically performed by means of the built in actual weight by once touch from the control panel.



Built-in weight for automatic calibration

#### Testing Operation

Angle of oscillation can be arbitrarily set within  $\pm 0.1^{\circ} \sim \pm 2.00^{\circ}$  range in  $0.01^{\circ}$  steps. Number of oscillations can be arbitrarily set within  $50 \text{cpm} \sim 150 \text{cpm}$  range in 1 cpm steps.

#### Data Output

For output of measured data you can select mini printer output (option) or data processing unit (option) with control function.

#### Safety Devices

For overheat protection, a temperature monitoring circuit independent from the test temperature control circuit is installed in the upper and lower heating platens.

By closing the wind protection door the heating platen comes down and test starts.

#### Measuring Function Options

Programmed heating function can be added as option that can simulate the foaming pressure measuring function capable of measuring the relation between curing and forming, tan  $\delta$  measuring function capable of measuring viscoelastic characteristics and multistage curing, etc.

## **■**SPECIFICATIONS

Model	RLR-4
Test chamber	Rotorless, Non-friction sealed type
	■ Flat-plate-die (ISO 6502 / JIS K 6300-2)…Standard
	■ Biconical-die (ISO 6502 / ASTM D5289)Option
Pressure applying system	Pneumatic cylinder (Non-lubrication type)
Heating system	Electric heating
Temperature range	Room temperature + 20°C to 230°C
	Accuracy ±0.3°C
	Resolution 0.1°C
Oscillation frequency	50cpm (0.83Hz) to 150cpm (2.5Hz)
	(Variable in 1cpm steps)
	Note: cpm=Cycles per minute
Oscillation amplitude	±0.10 to ±2.00° (Variable in 0.01°steps)
Drive motor	Stepper motor
Torque detector	Strain gauge type load cell
Torque range	100dN.m auto range, minimum unit 0.01dN.m (Max. 200dN.m)
Test time setting	3 to 960min in 10 steps
Torque calibration	Auto span function using built-in weight
Torque auto zero	Auto zero function before starting test
Safety devices	■ Overheat protector
	<ul><li>Overload protector</li></ul>
	■ Protection by wind cover against being caught in the heating platen
Communication	RS-232C
Control panel	5" LCD touch screen
Operation menu	■ Test conditions registration
	■ Torque calibration
	■ Main unit check
	■ Data history refer function, etc.
Languages	■ English
	Japanese
Power requirement	Single-phase, AC200 to 230V, 50Hz or 60Hz, 2.4kVA
Compressed air	0.45MPa
requirement	
Dimensions	W430 x D600 x H1120mm
Weight	Approx. 145kg
Related standards	ISO 6502
	ISO 13145 (Option)
	JIS K 6300-2
	ASTM D5289 (Option)

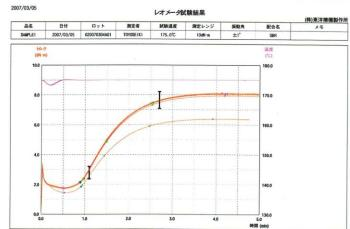
#### ■ DATA PROCESSING SOFTWARE, MODEL CON-L (OPTIONAL)

- 4 machines can be simultaneously operated individually by one data processing unit.
- By automatically calculating results judgment level from collected data, status can be monitored by data judgment and control diagram (X-R, X-Rs).
- Overwriting test, additional test and interrupt test can be performed.
- Common data processing unit for Rheometer and Mooney Viscometer is available.
- 2 languages (English/Japanese) switchable.

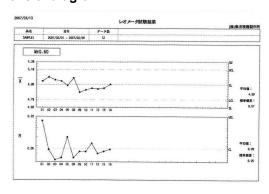
#### Characteristic values

007/03/05 レオメータ試験結果 (トルク)								PAGE (株)東洋精機製化					
84		日付		171	海定性	1	試験温度	海龙	レンジ	振動力	1	配合名	¥ ₹
SAMPLE	E1	2007/03/05	G200	70304A01	TOYOSE	SEIKI 175.0°C 10dN-m :		±1*	SER				
サンプル MO.	MH (dN-m)	(dit-m)	s0.40 (min)	t10 (win)	t50 (min)	190 (min)	t90-10 (min)	Mt1.10 (dN-m)	Mt2.70 (dN-m)	tMH (min)	tML (min)	Temp (°C)	判定
焼格SU 焼格SL								3.21 2.38	8.21 7.08				
1	8.12	1.78	0.89	0.97	1.50	2.55	1.58	2.99	7.63	4.13	0.48	175.0	OK
2	8.06	1.74	0.90	0.98	1.50	2.55	1.57	2.94	7.57	4.24	0.52	175.0	OK
3	6, 38	1.45	0.91	0.94	1.44	2.47	1.53	2.58	6.071	3.92	0.53	175.0	NG
4	7.94	1.71	0.89	0.97	1.49	2.53	1.57	2.94	7.48	4.19	0.51	175.0	OK
5	8.06	1.77	0.88	0.96	1.48	2.51	1.55	3.05	7.61	4.20	0.52	175.0	OK
6	8.08	1.78	0.89	0.97	1.49	2.54	1.58	3.00	7.60	4.21	0.49	175.0	OK
MEAN	7.77	1.71	0.89	0.97	1.48	2.53	1.56	2.92	7.33	4.15	0.51	175.0	
SIGMA	0.69	0.13	0.01	0.01	0.02	0.03	0.02	0.17	0.62	0.12	0.02	0.0	
CVOD	8. 82%	7.50%	1.16%	1.43%	1.52%	1.22%	1.26%	5.83%	8.43%	2.83%	3.82%	0.00%	

# Graph



#### **Control diagram**



#### ■VISCOELASTICITY MEASUREMENT, MODEL ANG-R4 (OPTIONAL)

Test chamber	Biconical-die			
Oscillation frequency	6cpm (0.1Hz) to 1200cpm (20Hz)			
	Note: cpm=Cycles per minute			
Strain	0.7 to 400% (0.05 to 29 degrees)			
Test mode	Temperature, Strain, Frequency distribution			
Measurement parameters	G'(Storage modulus), G''(Loss modulus), tan $\delta$ , S*(Complex torque)			

Note: Spread sheet application is required.(Not included in the model ANG-R4)

# ■VISCOCITY MEASUREMENT, MODEL (OPTIONAL)

	, - , - ,
Test standard	ISO 13145
	(Rubber - Determination of viscosity and stress relaxation using a rotorless sealed
	shear rheometer)
Test chamber	Biconical-die
Preheat time	1 min. (Arbitrary setting possible)
Oscillation frequency	6cpm (0.1Hz)
	(Arbitrary setting possible)
	Note: cpm=Cycles per minute
Strain	±150%
	(Arbitrary setting possible)
Measurement parameters	G'(Storage modulus), G"(Loss modulus), tan $\delta$ , S*(Complex torque)

## ■ STANDARD ACCESSORIES & OPTIONS

●Standard ○Option

	Name	Model (Part No.)	Remarks	Photo	RLR-4
1	Test chamber, Flat-plate-die type				•
2	O-Ring for upper die (For flat-plate die)	P-39 (4202800)			•
3	O-Ring for lower die (For flat-plate die)	P-32 (4202801)			•
4	Test chamber, Biconical-die type		For ASTM 5289 / ISO 6502, *ISO 13145 *Optional software required		0
5	O-Ring for upper die (For Biconical-die)	WP-28-4F	<del></del>		0
6	O-Ring for lower die (For Biconical-die)	WP-28-4D			0
7	Data processing unit including data processing software	CON-L	Computer, Display, Printer, Rack and data processing software  Dimensions: Approx. W600 x D700 x H1350mm  Net weight: Approx. 30kg  Note: Application software (such as spreadsheet) is not included.		0
8	Mini printer	CP1-R4	Printing system: Thermal dot system Printing paper: 80mm width thermal paper Printing item: Curing curve, Characteristic values	100   100	0
9	Pin type automatic sample feeder	ROB-R4	Feeding method: Conveyor belt + Pin Ejection method: Ejector pin Number of samples: Max. 84 pcs.		0
10	Film type automatic sample feeder (84 samples model)	ROBF84	Feeding method: Conveyor belt + Pin Ejection method: Film Number of samples: Max. 84 pcs.		0

11	Film type automatic sample feeder (6 samples model)	ROBF06	Feeding method: Film Ejection method: Film Number of samples: Max. 6 pcs.		0
12	Film for automatic sample feeder	4203001	Length: 1000m Width: 120mm		0
13	Viscoelasticity measurement  Note:Biconical-die & data processing unit model CON-L required	ANG-R4	Measurement item:  G' (Storage modulus)  G''(Loss modulus)  tan δ  S*(Complex torque)		0
14	Phase angle measurement  Note:Data processing unit model CON-L required.	PHA-J PHA-A	Measurement item: $\tan \delta$ (ML, MH) $\tan \delta \ \ \ \ \ \ \ \ \ \ \ \ \ \ \ \ \ \ $	### 1945   1945	0
15	Programmed heating  Note:Data processing unit model CON-L required.	PTC-R4	Heating rate: Max. 16°C/min. Temperature change points: Max. 5 points		0
16	Foaming pressure measurement	HP-R4	By simultaneously measuring aging of curing and foaming, relation between curing and the temperature that affects decomposition rate of foaming agent, kind and quantity of decomposition agent and grain size of foaming agent, etc. can be quantitatively evaluated.  By differentiating the curing curve and foaming pressure curve, timings of maximum curing and maximum foaming can be determined.  Pressure measurement range: 0~7MPa Measurement accuracy: ±1%/FS Resolution: 0.01MPa	107 - 100 - 10 - 10 - 10 - 10 - 10 - 10	0

17	Table for main unit (For main unit alone)	DAI-S	Dimensions: W900 x D750 x H740mm Load capacity: 300kg	0
18	Table for main unit (For main unit & automatic sample feeder)	DAI-L	Dimensions: W1200 x D750 x H740mm Load capacity: 300kg	0
19	Air Filter	DC-R4	Inlet air condition: Pressure: Max. 0.7MPa Flow rate: 500L/min.	0

Note:		

Note:		

Specifications are subject to change without notice.



20191127 MN